





ASIAN EQUITY OUTLOOK

June 2018

Summary

- The MSCI AC Asia ex Japan (AxJ) Index closed -1.3% in USD terms as markets turned more risk averse amidst macro uncertainties, trade tensions and higher oil prices. Most Asian markets ended in negative territory, hampered further by currency weakness against the greenback in May.
- China and Hong Kong markets were exceptions as healthy economic data drove gains in the benchmark indices.
 Conversely, Korea was the worst performing among the North Asian markets, weighed down in part by uncertainty over the US-North Korea summit and recent weak economic data.
- Most ASEAN markets ended the month weaker. Malaysia underperformed on the back of a foreign sell-down post the recent election upset, whilst Singapore equities fell following a market correction. Philippines and Indonesia hiked policy rates in response to inflationary and currency concerns. Elsewhere, India declined as rising oil price and external environment dampened sentiment.
- Despite elevated volatility, our outlook for Asian equities remains positive on the back of a sustained earnings momentum and subdued inflation. Nevertheless, rising US rates have triggered monetary policy tightening and currency adjustments across the region.
- We maintain a preference for structural growth sectors in China. Meanwhile we have reduced our positioning in India in view of rising political and macro uncertainties. We continue to focus on niche sectors in Technology in Korea and Taiwan and maintain our underweight to ASEAN.

Asian Equity

Market Review

Asian equities ended weaker in USD terms

The MSCI AC AxJ Index closed -1.3% in USD terms as macro uncertainties persisted. The political crisis in Italy weighed on sentiment, as investors worried that the country would end up with a populist coalition government that might leave the European Union or abandon the euro. The US decision to withdraw from the Iran nuclear deal spiked oil price to USD 80 per barrel on fears that lower exports from Iran may reduce global supply. Trade tensions between US and China and uncertainty over the US-North Korea summit in June also took centre stage as markets turned more risk averse. Most Asian markets ended in negative territory, hampered further by currency weakness against the greenback in May.

1-Year Market Performance of MSCI AC Asia ex Japan versus Emerging Markets versus All Country World Index



Source: Bloomberg, 31 May 2018. Returns are in USD. Past performance is not necessarily indicative of future performance.



MSCI AC Asia ex Japan versus Emerging Markets versus All Country World Index Price-to-Earnings



Source: Bloomberg, 31 May 2018. Returns are in USD. Past performance is not necessarily indicative of future performance.

China and Hong Kong equities were helped by healthy economic data

The China and Hong Kong markets were the exceptions as their benchmark indices registered gains in USD terms for the month. In China, the manufacturing sector grew at the fastest pace in eight months as the Purchasing Manufacturing Index (PMI) rose to 51.9 in May from 51.4 a month ago, easing concerns about an economic slowdown and the trade row with the US. The People's Bank of China (PBoC) stated it will maintain its neutral monetary policy to keep liquidity and credit growth steady, while keeping the Chinese Yuan (CNY) largely stable. The impending inclusion of China A-shares into MSCI equity indices starting June continued to buoy market activity and foreign flows. Against this, fresh tightening measures against speculation in the housing sector and a hike in the 28-day reverse bond repurchase rate by the PBoC weighed on real estate and financial stocks.

The Hong Kong economy grew by 4.7% year-on-year (YoY) in the first quarter of 2018, its strongest quarterly growth in almost seven years. Petrochina shares rallied after the mainland government announced plans to reform the pricing mechanism for residential gas prices that will narrow the differential versus non-residential prices. Conversely, Korea was the worst performing among the North Asian markets, weighed down in part by changing plans in the US-North Korea summit and recent weakness in economic data.

ASEAN and India markets were generally weaker

Markets in South-east Asia and India ended the month mostly lower. In Malaysia, the surprise defeat of the ruling Barisan Nasional party at the May election and potential policy changes by the new government led to increased selling by foreign investors. The Singapore market also fell as benchmark heavyweights in the bank and property sectors corrected following strong performance in earlier months.

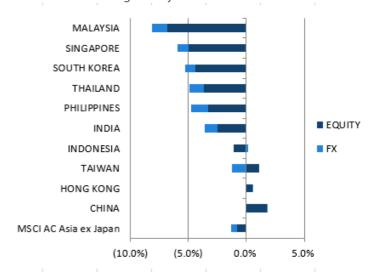
Inflation in the Philippines gathered momentum as the headline consumer price index (CPI) edged up to 4.5% in April from 4.3% last month. To ease price pressures, the Bangko Sentral ng Pilipinas (BSP) raised its policy rate by 25 basis points (bps) to 3.25%, its first hike in over three years. It subsequently announced a 1% cut in the reserve requirement ratio (RRR) for big banks, in line with its strategic plan to bring the RRR to a single-digit level over time.

The Indonesia market recovered from early losses and closed the month flat after Bank Indonesia (BI) announced two 25bps increases in policy rates. The second increase was purportedly a pre-emptive move to maintain stability in the Rupiah amidst the higher than expected US Federal Fund Rate hike and increasing risk in the global financial markets.

Indian shares were broadly lower as oil price strength and the external environment dampened sentiment. CPI for April was 4.58% compared to 4.28% in March, while core inflation remained over 5%. The market stood watchful of the next policy meeting in June as growing inflationary pressure and higher oil prices may see the monetary policy committee further tightening its policy stance. Against this, the automakers were better performers in light of strong vehicle sales growth led by a stronger rural economy, new launches as well as a low base effect.

MSCI AC Asia ex Japan Index¹

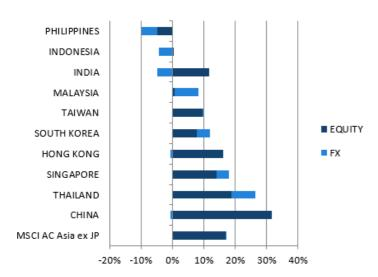
For the month ending 31 May 2018



Source: Bloomberg, 31 May 2018



For the period from 31 May 2017 to 31 May 2018



Source: Bloomberg, 31 May 2018

¹Note: Equity returns refer to MSCI indices quoted in local currencies while FX refers to local currency movement against USD. Returns are based on historical prices. Past performance is not necessarily indicative of future performance.

Market Outlook

Sustained earnings momentum and subdued inflation to bode well for Asian markets

Asset markets are coming to terms with a new regime of elevated volatility, whether from geopolitical events, commodity prices or higher global rates pressuring more vulnerable areas of the credit spectrum. The new 'normal' provides opportunities for patient investors and we remain comfortable with the outlook for Asian equities given robust growth, ongoing structural reforms and undemanding valuations. Despite markets having traded sideways year-to-date, earnings in Asia ex Japan continue to grow, exceeding developed markets while inflationary pressures remain subdued. Nevertheless monetary policy tightening and currency adjustments have commenced in reaction to rising US rates, which has important implications for stock selection across the region.

Focus on China sectors with longer term structural growth drivers

Looking beyond ongoing trade related jostling, China's shift from quantity of growth to quality of growth should be welcomed by the global community who have, for some considerable time, feared the possible repercussions of excessive leverage build up and miss-allocation of capital within the country. GDP growth is likely to slow in the upcoming quarters, hence we prefer stocks with better structural growth, namely tourism, healthcare and insurance. The inclusion of Ashares into major indices was a landmark event for global capital markets, opening the door to many new and innovative companies. In Hong Kong, retail sales and loan growth continue to surprise which bodes well for banks and consumer stocks.

Lowering position amidst increasing uncertainties in India

India's economic growth is likely to rebound in the second half of 2018, recovering from the adverse impact of demonetisation and the introduction of the Goods and Services Tax (GST) last June. Politics, however, can no longer be taken for granted, with elections, both state and national, being held in the next 12 months; the ruling Bharatiya Janata Party (BJP)'s showing in these elections could dramatically impact the risk premium in what is a rather expensive equity market. This together with the commencement of monetary tightening in India may weigh on domestic equity markets which have been flush with liquidity in recent years. Although we remain positive in the longer term, we have reduced positioning given rising uncertainties over the coming year.

Remain selective in Korea and Taiwan

We remain selective in Korea and Taiwan notwithstanding the recent thawing of relations between the North and South Korea, as well as China. Memory prices and volume demand remain strong, driven by cloud and server capital expenditure which shows little sign of abating in the near term – this is supportive of benchmark heavyweights. Meanwhile we expect the annual Apple iPhone cycle to result in renewed interest across a number of Taiwanese suppliers in the coming months. Our preferences remain for healthcare, semiconductor packaging and niche display-related stocks.

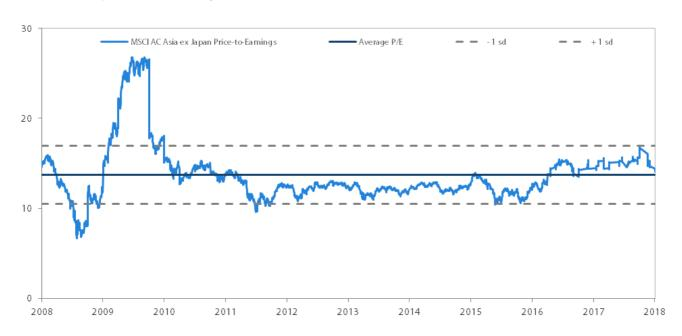
Prefer Singapore and Thailand within ASEAN

We maintain our underweight stance in ASEAN. Singapore and Thailand are relative preferences given better growth prospects and attractive valuations. There are increasing signs of overheating in the Philippines' economy and capital outflows are pressuring the currency while the central bank has been reluctant to tighten. In Thailand, we see green shoots of a consumption recovery and are now overweight. The political upheaval in Malaysia may be positive in the long term but is creating significant earnings uncertainty for large parts of the stock market hence we remain underweight for now.



Appendix

MSCI AC Asia ex Japan Price-to-Earnings



MSCI AC Asia ex Japan Price-to-Book



Source: Bloomberg, 31 May 2018. Ratios are computed in USD. The horizontal lines represent the average (the middle line) and one standard deviation on either side of this average for the period shown. Past performance is not necessarily indicative of future performance.



Important Information

This document is prepared by Nikko Asset Management Co., Ltd. and/or its affiliates (**Nikko AM**) and is for distribution only under such circumstances as may be permitted by applicable laws. This document does not constitute investment advice or a personal recommendation and it does not consider in any way the suitability or appropriateness of the subject matter for the individual circumstances of any recipient.

This document is for information purposes only and is not intended to be an offer, or a solicitation of an offer, to buy or sell any investments or participate in any trading strategy. Moreover, the information in this material will not affect Nikko AM's investment strategy in any way. The information and opinions in this document have been derived from or reached from sources believed in good faith to be reliable but have not been independently verified. Nikko AM makes no guarantee, representation or warranty, express or implied, and accepts no responsibility or liability for the accuracy or completeness of this document. No reliance should be placed on any assumptions, forecasts, projections, estimates or prospects contained within this document. This document should not be regarded by recipients as a substitute for the exercise of their own judgment. Opinions stated in this document may change without notice.

In any investment, past performance is neither an indication nor guarantee of future performance and a loss of capital may occur. Estimates of future performance are based on assumptions that may not be realised. Investors should be able to withstand the loss of any principal investment. The mention of individual stocks, sectors, regions or countries within this document does not imply a recommendation to buy or sell.

Nikko AM accepts no liability whatsoever for any loss or damage of any kind arising out of the use of all or any part of this document, provided that nothing herein excludes or restricts any liability of Nikko AM under applicable regulatory rules or requirements.

All information contained in this document is solely for the attention and use of the intended recipients. Any use beyond that intended by Nikko AM is strictly prohibited.

Japan: The information contained in this document pertaining specifically to the investment products is not directed at persons in Japan nor is it intended for distribution to persons in Japan. Registration Number: Director of the Kanto Local Finance Bureau (Financial Instruments firms) No. 368 Member Associations: The Investment Trusts Association, Japan/Japan Investment Advisers Association/Japan Securities Dealers Association.

United Kingdom and rest of Europe: This document constitutes a financial promotion for the purposes of the Financial Services and Markets Act 2000 (as amended) (FSMA) and the rules of the Financial Conduct Authority (the FCA) in the United Kingdom (the FCA Rules).

This document is communicated by Nikko Asset Management Europe Ltd, which is authorised and regulated in the United Kingdom by the FCA (122084). It is directed only at (a) investment professionals falling within article 19 of the Financial Services and Markets Act 2000 (Financial Promotions) Order 2005, (as amended) (the Order) (b) certain high net worth entities within the meaning of article 49 of the Order and (c) persons to whom this document may otherwise lawfully be communicated (all such persons being referred to as relevant persons) and is only available to such persons and any investment activity to which it relates will only be engaged in with such persons.

United States: This document is for information purposes only and is not intended to be an offer, or a solicitation of an offer, to buy or sell any investments. This document should not be regarded as investment advice. This document may not be duplicated, quoted, discussed or otherwise shared without prior consent. Any offering or distribution of a Fund in the United States may only be conducted via a licensed and registered broker-dealer or a duly qualified entity.

Singapore: This document is for information only with no consideration given to the specific investment objective, financial situation and particular needs of any specific person. You should seek advice from a financial adviser before making any investment. In the event that you choose not to do so, you should consider whether the investment selected is suitable for you

Hong Kong: This document is for information only with no consideration given to the specific investment objective, financial situation and particular needs of any specific person. You should seek advice from a financial adviser before making any investment. In the event that you choose not to do so, you should consider whether the investment selected is suitable for you. The contents of this document have not been reviewed by the Securities and Futures Commission or any regulatory authority in Hong Kong. Nikko Asset Management Hong Kong Limited is a licensed corporation in Hong Kong.

Australia: Nikko AM Limited ABN 99 003 376 252 (Nikko AM Australia) is responsible for the distribution of this information in Australia. Nikko AM Australia holds Australian Financial Services Licence No. 237563 and is part of the Nikko AM Group. This material and any offer to provide financial services are for information purposes only. This material does not take into account the objectives, financial situation or needs of any individual and is not intended to constitute personal advice, nor can it be relied upon as such. This material is intended for, and can only be provided and made available to, persons who are regarded as Wholesale Clients for the purposes of section 761G of the Corporations Act 2001 (Cth) and must not be made available or passed on to persons who are regarded as Retail Clients for the purposes of this Act. If you are in any doubt about any of the contents, you should obtain independent professional advice

New Zealand: Nikko Asset Management New Zealand Limited (Company No. 606057, FSP22562) is the licensed Investment Manager of Nikko AM NZ Investment Scheme and the Nikko AM NZ Wholesale Investment Scheme.

This material is for the use of researchers, financial advisers and wholesale investors (in accordance with Schedule 1, Clause 3 of the Financial Markets Conduct Act 2013 in New Zealand). This material has been prepared without taking into account a potential investor's objectives, financial situation or needs and is not intended to constitute personal financial advice, and must not be relied on as such. Recipients of this material, who are not wholesale investors, or the named client, or their duly appointed agent, should consult an Authorised Financial Adviser and the relevant Product Disclosure Statement or Fund Fact Sheet (available on our website www.nikkoam.co.nz).

Kingdom of Bahrain: The document has not been approved by the Central Bank of Bahrain which takes no responsibility for its contents. No offer to the public to purchase the Strategy will be made in the Kingdom of Bahrain and this document is intended to be read by the addressee only and must not be passed to, issued to, or shown to the public generally.



Kuwait: This document is not for general circulation to the public in Kuwait. The Strategy has not been licensed for offering in Kuwait by the Kuwaiti Capital Markets Authority or any other relevant Kuwaiti government agency. The offering of the Strategy in Kuwait on the basis a private placement or public offering is, therefore, restricted in accordance with Decree Law No. 7 of 2010 and the bylaws thereto (as amended). No private or public offering of the Strategy is being made in Kuwait, and no agreement relating to the sale of the Strategy will be concluded in Kuwait. No marketing or solicitation or inducement activities are being used to offer or market the Strategy in Kuwait.

Kingdom of Saudi Arabia: This document is communicated by Nikko Asset Management Europe Ltd (Nikko AME), which is authorised and regulated by the Financial Services and Markets Act 2000 (as amended) (FSMA) and the rules of the Financial Conduct Authority (the FCA) in the United Kingdom (the FCA Rules). This document should not be reproduced, redistributed, or sent directly or indirectly to any other party or published in full or in part for any purpose whatsoever without a prior written permission from Nikko AME.

This document does not constitute investment advice or a personal recommendation and does not consider in any way the suitability or appropriateness of the subject matter for the individual circumstances of any recipient. In providing a person with this document, Nikko AME is not treating that person as a client for the purposes of the FCA Rules other than those relating to financial promotion and that person will not therefore benefit from any protections that would be available to such clients.

Nikko AME and its associates and/or its or their officers, directors or employees may have or have had positions or material interests, may at any time make purchases and/or sales as principal or agent, may provide or have provided corporate finance services to issuers or may provide or have provided significant advice or investment services in any investments referred to in this document or in related investments. Relevant confidential information, if any, known within any company in the Nikko AM group or Sumitomo Mitsui Trust Bank group and not available to Nikko AME because of regulations or internal procedure is not reflected in this document. The investments mentioned in this document may not be eligible for sale in some states or countries, and they may not be suitable for all types of investors.

Oman: The information contained in this document nether constitutes a public offer of securities in the Sultanate of Oman as contemplated by the Commercial companies law of Oman (Royal decree 4/74) or the Capital Markets Law of Oman (Royal Decree80/98, nor does it constitute an offer to sell, or the solicitation of any offer to buy non-Omani securities in the Sultanate of Oman as contemplated by Article 139 of the Executive Regulations to the Capital Market law (issued by Decision No. 1/2009). This document is not intended to lead to the conclusion of any contract of whatsoever nature within the territory of the Sultanate of Oman.

United Arab Emirates (excluding DIFC): This document and the information contained herein, do not constitute, and is not intended to constitute, a public offer of securities in the United Arab Emirates and accordingly should not be construed as such. The Strategy is only being offered to a limited number of investors in the UAE who are (a) willing and able to conduct an independent investigation of the risks involved in an investment in such Strategy, and (b) upon their specific request.

The Strategy has not been approved by or licensed or registered with the UAE Central Bank, the Securities and Commodities Authority or any other relevant licensing authorities or governmental agencies in the UAE. This document is for the use of the named addressee only and should not be given or shown to any other person (other than employees, agents or consultants in connection with the addressee's consideration thereof).

No transaction will be concluded in the UAE and any inquiries regarding the Strategy should be made to Nikko Asset Management Europe Ltd.