



What's changing in India?

Exploring India's long-term growth story from an investor perspective

By the Nikko AM Asian Equity Team 25 March 2024

In this article, the Asian Equity Team at Nikko AM explores the structural drivers and key factors behind India's longer-term economic growth trajectory, and the implications for equity investors.

Whether talking about capital deployment, investment or capital flows, India comes to mind as the new preferred destination. Be it capital expenditures by domestic corporates, foreign direct investment (FDI), portfolio flows (both domestic and foreign), and even government spending, India is clearly on a roll.

The India of today is very different to the India we knew ten years ago. The sea-change in investor attitudes and government support for investment is palpable. According to the World Economic Forum (WEF), India is on track to become a US dollar (USD) 10 trillion economy and become the world's third-largest economy, overtaking Germany and Japan before 2030.¹ In fact, WEF President Borge Brende described India as a place with optimism not seen elsewhere in a very "fragmented and polarised world". ²

India accounted for more than 16% of the world's economic growth in 2023, and in our view, this economic strength is a direct result of government reforms that have been formalising India's economy and enacting both a digital transformation and an infrastructure boom.

India's structural reforms to continue

Much of the success can be attributed to the economic leadership under Prime Minister Narendra Modi, who is expected to win the upcoming election for another five-year term later this year. Since 2014, Modi has stuck to the reform path, focusing on transparency, effective spending of public monies and lowering corruption, as well as on improving the ease of doing business in India and cutting red tape.

With an anticipated election victory behind him, and provided Modi achieves the strong voter turnout as expected, we expect this will be viewed as a mandate for the Indian government to continue with its plans for more reforms aimed at promoting economic growth, boosting investment and improving the ease of doing business in areas such as infrastructure development, healthcare, education, agriculture and technology.

¹ <u>https://www.weforum.org/agenda/2024/01/how-india-can-seize-its-moment-to-become-the-world-s-third-largest-economy/</u>

² https://economictimes.indiatimes.com/news/economy/indicators/india-on-track-to-become-10-trillioneconomy-set-for-3rd-largest-slot-wef-president/articleshow/107908251.cms?from=mdr

India's digital infrastructure is the envy of the world

Arguably one of the most important reforms put in place during Modi's premiership has been its flagship "Digital India" programme. Launched in 2015, its central aim is to connect India's citizens with its government by offering a range of digital products and government services to a diverse population. However, where India differs from anywhere else in the world is that this programme is underpinned by the "India Stack", a set of open application programming interfaces (APIs) that have revolutionised the way Indian citizens interact digitally. The India Stack is built on the foundation provided by Aadhaar, the world's largest biometric ID system. Aadhaar has been a cornerstone in the government's efforts towards financial inclusion, bringing more people into the formal banking system, and making it significantly easier for investing in Indian equities, for example.

India's infrastructure boom

Extensive, high-quality infrastructure and an interconnected network of roads, rail and ports, are the foundations for a successful manufacturing economy. Historically, India has been a laggard due to bureaucracy and political hurdles. But in the last decade, things have been improving, and India's progress in recent years has included overhauling its infrastructure, with the government allocating significant resources towards roads, railways, ports, airports, energy and urban development—see charts below. The scale of these projects, often in partnership with the private sector through public-private partnerships (PPPs), have not only become a key driver of economic growth and job creation, but have also opened up exciting new avenues for overseas investment.

For example, India's government is planning on developing 35 multi-modal logistics parks (MMLP), with the aim of reducing the logistics costs in India and bringing them to parity with global averages.³ The logistics cost in India is estimated to be around 14% of its GDP compared to 8-10% in Europe and the US. In addition, the successful integration of technology in infrastructure projects, from smart city initiatives to digital platforms for logistics and transportation, has enhanced Indian efficiency and productivity further. Not surprisingly, India has been climbing up the World Bank's Logistics Performance Index rankings, now positioned 38th out of 139 countries, demonstrating that targeted investment in road and port networks and the digitisation of supply chains is bearing fruit.⁴

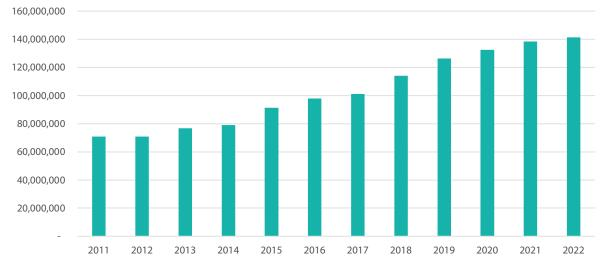


Chart 1: Total length of national highways in India (2011 – 2022) in kilometres

Source: CEIC, Ministry of Road and Transport and Highways (as of 2022)

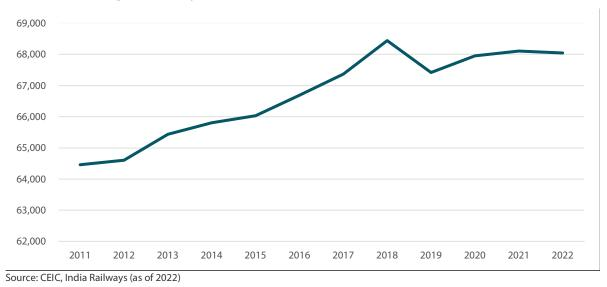
³ https://blog.siemens.com/2023/01/development-of-logistics-parks-in-india-a-step-towards-supply-chain-efficiency-with-less-carbon-emission/

⁴ <u>https://www.reuters.com/world/india/india-cuts-logistics-costs-below-9-gdp-with-higher-state-spending-</u>

^{2023-12-14/}



Chart 2: India's length of railways (route kilometres)



Company example 1: Dixon Technologies



A leading player in the electronics outsourcing space, mid-cap stock Dixon has grown its sales and earnings five-fold in the last five years and continues to expand its market footprint. India's electronic manufacturing services (EMS) industry is set to take off on the back of growing demand from both the domestic market and rising outsourcing trends. Significant policy boost via production incentives and other policy measures by the government act as a key tailwind.

The Asia Equity Team identified Dixon as a key beneficiary of the "Make-in-India" and "China +1" trends. Dixon has a large growth runway due to several factors: 1) constant adding to its product portfolio 2) onboarding global brands 3) developing capabilities to increase value-add and 4) massive industry tailwinds. We are impressed with the company's execution capabilities and the management's ability to capture growth opportunities with a keen focus on costs. In our view, Dixon can follow in the footsteps of its larger Taiwanese competitors and become a large EMS company in its own right.

Domestic and foreign investment

India is now the world's fifth-largest equity market, behind the US, China, Hong Kong and Japan, although it briefly overtook Hong Kong as recently as January 2024.⁵ Even so, India's weighting within the MSCI Global Standard Index is still at 18.2%; with China's weighting reduced to 25.5%, it leaves ample scope for overseas investors to increase their allocation to Indian companies.⁶ But for global equity investors, a less-known and sometimes surprising fact is that the portfolio returns in US dollar terms in India have outperformed both their regional peers and developed markets.

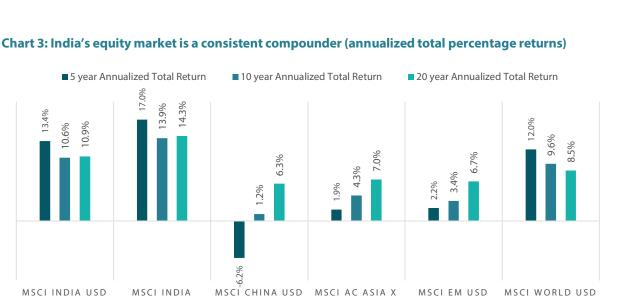
Any reference to a particular security is purely for illustrative purpose only and does not constitute a recommendation to buy, sell or hold

any security. Nor should it be relied upon as financial advice in any way.

stock-market

⁵ <u>https://www.bloomberg.com/news/articles/2024-01-23/india-overtakes-hong-kong-as-world-s-fourth-largest-</u>

⁶ https://www.reuters.com/world/india/indias-weightage-climbs-record-high-msci-global-standard-index-2024-02-13/



Source: Bloomberg (as at February 28 2024)

LOCAL

While foreign institutions have been consistently present in the Indian equity market, their exposure by assets under management has doubled in the last decade. India has been a favoured destination for FDI, much more so than its regional ASEAN competitors. In 2022, India attracted more FDI than Vietnam, Malaysia and Indonesia combined. However, what is less talked about is the size and active embrace of equity markets by India's domestic institutions. These have gone from holding almost no equities in 2014 to holding over USD 120 billion in 2023. As a consequence, the domestic investor is now a very important and active proponent of India's equity markets.

JAPAN USD

The result has been notable changes in where foreign direct investments are directed. Industries that were most prominent ten years ago, such as metals, conventional power, tourism and construction are no longer the leaders. Meanwhile, smaller sectors from a decade ago-including computer technology, renewables and pharmaceuticals—have expanded dramatically. Today, 50% of FDI is now invested in "digital' India".⁷ And over the last eight years, about USD 130 billion has been invested in India's tech start-ups.⁸ It is therefore not surprising that India now has the third highest number of "unicorns" (start-ups with a valuation of over USD 1 billion) in the world.⁹

The Asian Equity Team is constantly asked how India compares to China. In the area of FDI, China has been the largest recipient of FDI in the region, which has clearly helped fuel its meteoric growth. However, FDI into China peaked in 2007, has been declining since, and turned negative at the end of last year. It is, therefore, fair to say that China is ex-growth when it comes to FDI flows. By contrast, India has been a steady recipient of FDI flows since the Global Financial Crisis in 2008, and is on the cusp of attracting more flows as it targets becoming a manufacturing and export destination.

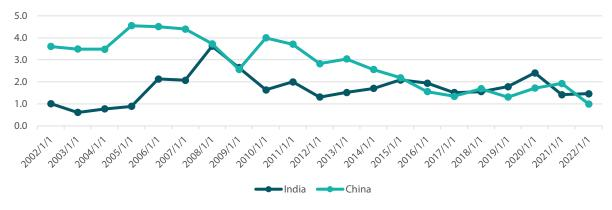


Chart 4: foreign direct investment (FDI) as percentage of GDP

Source: World Bank (as of December 31, 2022)

⁸ HSBC, India's Trajectory, Sept 2023.

9 Source: Statista

nikko am

Nikko Asset Management

⁷ HSBC, India's Trajectory, Sept 2023.

YOUR GOALS, OUR COMMITMENT.

In April 2023, the United Nations reported India had overtaken China as the most populous country in the world.¹⁰ Therefore, India needs to achieve a consistent annual growth rate of 7.5% to get close to creating the estimated 70 million new jobs it will need over the next decade. But to get there, the "new" India, one of digitisation, booming infrastructure and manufacturing dominance, will need to replace the "old" India of low-tech manufacturing and an agriculture sector that currently employs 46% of India's labour force, while only producing 16% of its economic output.¹¹ But if India's financial services industry can be digitised, there is no reason why its manufacturing and agricultural sectors have to remain stuck in the past.

The investment opportunities present in India

After China, the Indian equity market is the second largest in Asia ex-Japan. A key differentiator of the Indian stock market compared to the Chinese stock market is the prevalence of private companies over state-owned enterprises. Indian private companies are dominated by family or large single owners (or "promoters" to use the local parlance). Though this ownership structure does come with higher corporate governance risks, the broadening out of the share ownership of such companies sets the stage for a higher bar for self-regulation.

Over the last ten years, India's fastest-growing sector, as a percentage of total market capitalisation, has been financials. In China, for example, it has been information technology and consumer discretionary. Going forward, we believe innovative companies disrupting the staid status quo in sectors such as finance, retailing and manufacturing which have been long dominated by a small number of incumbents, will lead the markets.

Company example 2: Havells India

Havells India, a well-established brand name, manufactures a wide range of consumer durable electrical equipment for both consumer and commercial markets. Through its multi-brand and market segmentation strategy, Havells has aligned itself with the growth of industrial output and the consumer, meaning it is poised for a multi-year growth trajectory. In the next three years, earnings are expected to grow by 20% per year. Havells has the highest total addressable market among its peers and is best placed to benefit from both industry growth and premiumisation. We have a positive view on management's strategy to focus on the consumer.

Company example 3: PB Fintech

PB Fintech is the "money supermarket" of India. Its offerings include end to-end insurance (Policybazaar) and credit solutions (Paisabazaar) to consumers. These platforms simplify complex choices, present personalised solutions and enable smart financial decisions. Policybazaar has a virtual monopoly in the online channel (>90% share) and continues to grow. Paisabazaar is the latest offering in the consumer credit marketplace. In a country of 1.4 billion with an urban population of 508 million, PB Fintech has only 16 million customers giving it a very long runway for growth. It should become profitable this year and is expected to grow earnings 14-fold in the next three years. India's financial sectors are evolving to meet the needs of consumers. PB Fintech's focus on leveraging technology puts it at the forefront of that evolution. We believe PB Fintech is a superior play on the India insurance penetration theme and expansion into new market segments could open up opportunities that are yet to be factored in.

Any reference to a particular security is purely for illustrative purpose only and does not constitute a recommendation to buy, sell or hold any security. Nor should it be relied upon as financial advice in any way.

¹¹ https://www.gbm.hsbc.com/en-gb/insights/global-research/indias-digital-date



¹⁰ https://news.un.org/en/story/2023/04/1135967

For investors seeking growth potential and stability, backed by robust economic fundamentals underpinned by a forward-thinking reform agenda, India clearly stands out, particularly in comparison to China. However, while global investors might be tempted to replace their China allocation with that of Indian equities, we view that as a false dichotomy.

Both markets offer unique opportunities and challenges that, when combined, can provide a more balanced and diversified strategy for achieving higher risk-adjusted returns. Therefore, with allocations to both China and India, global investors can gain access to two of the world's most dynamic economies, can mitigate risks through geographical and sectoral diversification and can capitalise on the distinct market cycles and economic policies shaping both countries.

If you have any questions on this report, please contact:

Nikko AM team in Europe Email: EMEAenquiries@nikkoam.com

Important information: This document is prepared by Nikko Asset Management Co., Ltd. and/or its affiliates (Nikko AM) and is for distribution only under such circumstances as may be permitted by applicable laws. This document does not constitute personal investment advice or a personal recommendation and it does not consider in any way the objectives, financial situation or needs of any recipients. All recipients are recommended to consult with their independent tax, financial and legal advisers prior to any investment.

This document is for information purposes only and is not intended to be an offer, or a solicitation of an offer, to buy or sell any investments or participate in any trading strategy. Moreover, the information in this document will not affect Nikko AM's investment strategy in any way. The information and opinions in this document have been derived from or reached from sources believed in good faith to be reliable but have not been independently verified. Nikko AM makes no guarantee, representation or warranty, express or implied, and accepts no responsibility or liability for the accuracy or completeness of this document. No reliance should be placed on any assumptions, forecasts, projections, estimates or prospects contained within this document. This document should not be regarded by recipients as a substitute for the exercise of their own judgment. Opinions stated in this document may change without notice.

In any investment, past performance is neither an indication nor guarantee of future performance and a loss of capital may occur. Estimates of future performance are based on assumptions that may not be realised. Investors should be able to withstand the loss of any principal investment. The mention of individual securities, sectors, regions or countries within this document does not imply a recommendation to buy or sell.

Nikko AM accepts no liability whatsoever for any loss or damage of any kind arising out of the use of all or any part of this document, provided that nothing herein excludes or restricts any liability of Nikko AM under applicable regulatory rules or requirements.

All information contained in this document is solely for the attention and use of the intended recipients. Any use beyond that intended by Nikko AM is strictly prohibited.

Japan: The information contained in this document pertaining specifically to the investment products is not directed at persons in Japan nor is it intended for distribution to persons in Japan. Registration Number: Director of the Kanto Local Finance Bureau (Financial Instruments firms) No. 368 Member Associations: The Investment Trusts Association, Japan/Japan Investment Advisers Association.

United Kingdom: This document is communicated by Nikko Asset Management Europe Ltd, which is authorised and regulated in the United Kingdom by the Financial Conduct Authority (the FCA) (FRN 122084). This document constitutes a financial promotion for the purposes of the Financial Services and Markets Act 2000 (as amended) (FSMA) and the rules of the FCA in the United Kingdom, and is directed at professional clients as defined in the FCA Handbook of Rules and Guidance.

Luxembourg and Germany: This document is communicated by Nikko Asset Management Luxembourg S.A., which is authorised and regulated in the Grand Duchy of Luxembourg by the Commission de Surveillance du Secteur Financier (the CSSF) as a management company authorised under Chapter 15 of the Law of 17 December 2010 (No S00000717) and as an alternative investment fund manager according to the Law of 12 July 2013 (No. A00002630).

United States: This document may not be duplicated, quoted, discussed or otherwise shared without prior consent. Any offering or distribution of a Fund in the United States may only be conducted via a licensed and registered broker-dealer or a duly qualified entity. Nikko Asset Management Americas, Inc. is a United States Registered Investment Adviser.

Singapore: This document is for information to institutional investors as defined in the Securities and Futures Act (Chapter 289), and intermediaries only. Nikko Asset Management Asia Limited (Co. Reg. No. 198202562H) is regulated by the Monetary Authority of Singapore.

Hong Kong: This document is for information to professional investors as defined in the Securities and Futures Ordinance, and intermediaries only. The contents of this document have not been reviewed by the Securities and Futures Commission or any regulatory authority in Hong Kong. Nikko Asset Management Hong Kong Limited is a licensed corporation in Hong Kong.

New Zealand: This document is issued in New Zealand by Nikko Asset Management New Zealand Limited (Company No. 606057, FSP22562). It is for the use of wholesale clients, researchers, licensed financial advisers and their authorised representatives only.

Kingdom of Bahrain: The document has not been approved by the Central Bank of Bahrain which takes no responsibility for its contents. No offer to the public to purchase the Strategy will be made in the Kingdom of Bahrain and this document is intended to be read by the addressee only and must not be passed to, issued to, or shown to the public generally.

Kuwait: This document is not for general circulation to the public in Kuwait. The Strategy has not been licensed for offering in Kuwait by the Kuwaiti Capital Markets Authority or any other relevant Kuwaiti government agency. The offering of the Strategy in Kuwait on the basis a private placement or public offering is, therefore, restricted in accordance with Decree Law No. 7 of 2010 and the bylaws thereto (as amended). No private or public offering of the Strategy is being made in Kuwait, and no agreement relating to the sale of the Strategy will be concluded in Kuwait. No marketing or solicitation or inducement activities are being used to offer or market the Strategy in Kuwait.

Kingdom of Saudi Arabia: This document is communicated by Nikko Asset Management Europe Ltd (Nikko AME), which is authorised and regulated by the Financial Services and Markets Act 2000 (as amended) (FSMA) and the rules of the Financial Conduct Authority (the FCA) in the United Kingdom (the FCA Rules). This document should not be reproduced, redistributed, or sent directly or indirectly to any other party or published in full or in part for any purpose whatsoever without a prior written permission from Nikko AME.

This document does not constitute investment advice or a personal recommendation and does not consider in any way the suitability or appropriateness of the subject matter for the individual circumstances of any recipient. In providing a person with this document, Nikko AME is not treating that person as a client for the purposes of the FCA Rules other than those relating to financial promotion and that person will not therefore benefit from any protections that would be available to such clients.

Nikko AME and its associates and/or its or their officers, directors or employees may have or have had positions or material interests, may at any time make purchases and/or sales as principal or agent, may provide or have provided corporate finance services to issuers or may provide or have provided significant advice or investment services in any investments referred to in this document or in related investments. Relevant confidential information, if any, known within any company in the Nikko AM group or Sumitomo Mitsui Trust Holdings group and not available to Nikko AME because of regulations or internal procedure is not reflected in this document. The investments mentioned in this document may not be eligible for sale in some states or countries, and they may not be suitable for all types of investors.

Oman: The information contained in this document nether constitutes a public offer of securities in the Sultanate of Oman as contemplated by the Commercial companies law of Oman (Royal decree 4/74) or the Capital Markets Law of Oman (Royal Decree80/98, nor does it constitute an offer to sell, or the solicitation of any offer to buy non-Omani securities in the Sultanate of Oman as contemplated by Article 139 of the Executive Regulations to the Capital Market law (issued by Decision No. 1/2009). This document is not intended to lead to the conclusion of any contract of whatsoever nature within the territory of the Sultanate of Oman.

Qatar (excluding QFC): The Strategies are only being offered to a limited number of investors who are willing and able to conduct an independent investigation of the risks involved in an investment in such Strategies. The document does not constitute an offer to the public and should not be reproduced, redistributed, or sent directly or indirectly to any other party or published in full or in part for any purpose whatsoever without a prior written permission from Nikko Asset Management Europe Ltd (Nikko AME). No transaction will be concluded in your jurisdiction and any inquiries regarding the Strategies should be made to Nikko AME.

United Arab Emirates (excluding DIFC): This document and the information contained herein, do not constitute, and is not intended to constitute, a public offer of securities in the United Arab Emirates and accordingly should not be construed as such. The Strategy is only being offered to a limited number of investors in the UAE who are (a) willing and able to conduct an independent investigation of the risks involved in an investment in such Strategy, and (b) upon their specific request.

The Strategy has not been approved by or licensed or registered with the UAE Central Bank, the Securities and Commodities Authority or any other relevant licensing authorities or governmental agencies in the UAE. This document is for the use of the named addressee only and should not be given or shown to any other person (other than employees, agents or consultants in connection with the addressee's consideration thereof).

No transaction will be concluded in the UAE and any inquiries regarding the Strategy should be made to Nikko Asset Management Europe Ltd.

Republic of Korea: This document is being provided for general information purposes only, and shall not, and under no circumstances is, to be construed as, an offering of financial investment products or services. Nikko AM is not making any representation with respect to the eligibility of any person to acquire any financial investment product or service. The offering and sale of any financial investment product is subject to the applicable regulations of the Republic of Korea. Any interests in a fund or collective investment scheme shall be sold after such fund is registered under the private placement registration regime in accordance with the applicable regulations of the Republic of Korea, and the offering of such registered fund shall be conducted only through a locally licensed distributor.