

HOW TRUMP SEALS CHINA'S POLICY TRILEMMA

For many years, China has delicately avoided confronting its policy trilemma of managing interest rates and exchange rates under a quasi- open capital account by limiting the degree of openness of its capital account. However, with the CNY entering the IMF's SDR basket, the timeline to fully open the capital account is no longer elastic. Indeed, unless the IMF decides that the world monetary system can be split into two pieces by capital controls (a remote possibility), then the next IMF SDR review due date in December 2020 will be the fixed timeline for China to fully open its capital account.

The trouble is that since the Xi-Li government took over in March 2013, the country's debt levels have increased in both absolute and relative terms, while real and nominal GDP growth have slipped and foreign reserves have fallen sharply. With hindsight, it appears the top leaders have subtly switched gears around the middle of this year in their approach to managing their trilemma, which basically stems from rapid debt accumulation. This policy shift has since been confirmed by the reshuffling in the key ministerial positions after the Sixth Plenum in late October. Notably, Finance Minister Lou Jiwei, a known fiscal hawk and reformist was replaced and soon after, the fiscal stimulus agenda was reaffirmed and easy monetary policy was quietly toned down.

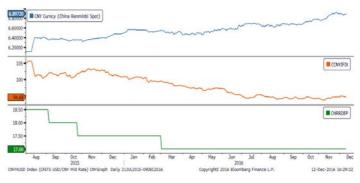
The idea behind the switch from easy monetary to easy fiscal policy was to tighten the tap of cheap money to the private sector to accelerate deleveraging while letting the state take over the role of spending and keeping up growth. In this, the central government probably sees itself more capable of balancing between growth and debt where the local governments, state-owned enterprise and "corporate" sectors had failed in recent years.

Deleveraging is now finally recognized as the only solution to solving the debt pile-up, which is in turn the ultimate solution to the trilemma. But given that so much time has been lost during which debts have surged and reserves have plunged, the stakes have increased, as has the risk of another policy failure.

Critically, Trump's victory in the US election has steepened the US Treasury yield curve. Hence simply trying to push CNY interest rates to keep pace with rising USD rates may not be enough to prevent further loss of reserves or a decline in the CNY. It is thus no coincidence that the Chinese authorities have tightened controls on outward foreign investments and intercompany offshore loans. We wouldn't rule out tightening in other areas, as well. To their credit, while they may use capital controls to get around their trilemma, Chinese policymakers have always been consistent between managing monetary policy and exchange rate policy. A tight monetary policy has always been accompanied by a strong FX policy and vice versa since the pseudo-peg to the USD was dropped in July 2005.

Since the one-off 4.4% devaluation against the USD in August 2015, the CNY continued to weaken gradually against both USD and the CFETS basket until July this year. During this period, the PBOC cut RRR three times for a total of 150 bps. See Figure 1. The currency then traded sideways from July, putting a clear stop to the depreciation trend. Hints from PBOC officials that the easy monetary policy was over grew stronger, on the grounds that inflation has bottomed. Indeed, PPI reversed a four-year negative trend. Various steps were taken to tighten leverage in household mortgage and bond trading. The latter step began pushing up bond yields and credit spreads.

Figure 1. Chinese Renminbi Spot rate fixing, CFETS Basket Index and PBOC Reserve Ratio Requirement (RRR)



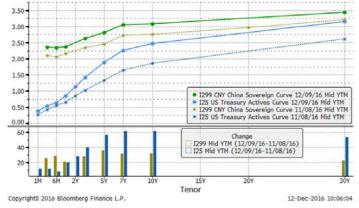
Source: Citi, Bloomberg, 12 Dec 2016

Trump's victory basically reinforced the Chinese market's reaction to the new strategy stance. Indeed because China's policy shift preceded the US election outcome, the spikes in China rates after Trump's victory moved in line with the sell-off in US rates - 10y CGB bond yields rose 32 bp vs 61bp on the 10y UST (from end Nov 8 to end Dec 9, 2016). See Figure 2. This wasn't merely a case of market panic. As the PBOC gradually tightened the tap, net liquidity provision in the open market operations actually turned from net injection to withdrawal in the last week of November. The PBOC's CNY fixing against the CFETS basket during this short post-Trump period strengthened by nearly 1.3% from a trough of 93.70 on 8 November, the day before the US election. See Figure 3.

nikko am

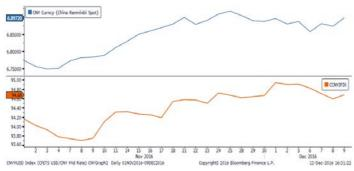
In conclusion, Trump's victory effectively narrows China's options to resolve the policy trilemma that top leadership and policymakers have taken too many years to toy around with various solutions. Now, there is only one option left – stop the easy money policy, continue deleveraging, bring down the debt, and then get back on track to opening up the capital markets.

Figure 2. China Government Bond and US Treasury Yield Curve (Nov 8 – Dec 9, 2016)



Source: Bloomberg, 12 Dec 2016

Figure 3. Chinese Renminbi Spot rate fixing, CFETS Basket Index (Nov 8 – Dec 9, 2016)



Source: Citi, Bloomberg, 12 Dec 2016

Important Information

This document is prepared by Nikko Asset Management Co., Ltd. and/or its affiliates (**Nikko AM**) and is for distribution only under such circumstances as may be permitted by applicable laws. This document does not constitute investment advice or a personal recommendation and it does not consider in any way the suitability or appropriateness of the subject matter for the individual circumstances of any recipient.

This document is for information purposes only and is not intended to be an offer, or a solicitation of an offer, to buy or sell any investments or participate in any trading strategy. Moreover, the information in this material will not affect Nikko AM's investment strategy in any way. The information and opinions in this document have been derived from or reached from sources believed in good faith to be reliable but have not been independently verified. Nikko AM makes no guarantee, representation or warranty, express or implied, and accepts no responsibility or liability for the accuracy or completeness of this document. No reliance should be placed on any assumptions, forecasts, projections, estimates or prospects contained within this document. This document should not be regarded by recipients as a substitute for the exercise of their own judgment. Opinions stated in this document may change without notice.

In any investment, past performance is neither an indication nor a guarantee of future performance and a loss of capital may occur. Estimates of future performance are based on assumptions that may not be realised. Investors should be able to withstand the loss of any principal investment. The mention of individual stocks, sectors, regions or countries within this document does not imply a recommendation to buy or sell.

Nikko AM accepts no liability whatsoever for any loss or damage of any kind arising out of the use of all or any part of this document, provided that nothing herein excludes or restricts any liability of Nikko AM under applicable regulatory rules or requirements.

All information contained in this document is solely for the attention and use of the intended recipients. Any use beyond that intended by Nikko AM is strictly prohibited.

Japan: The information contained in this document pertaining specifically to the investment products is not directed at persons in Japan nor is it intended for distribution to persons in Japan. Registration Number: Director of the Kanto Local Finance Bureau (Financial Instruments firms) No. 368 Member Associations: The Investment Trusts Association, Japan/Japan Investment Advisers Association/Japan Securities Dealers Association.

United Kingdom and rest of Europe: This document constitutes a financial promotion for the purposes of the Financial Services and Markets Act 2000 (as amended) (FSMA) and the rules of the Financial Conduct Authority (the FCA) in the United Kingdom (the FCA Rules).

This document is communicated by Nikko Asset Management Europe Ltd, which is authorised and regulated in the United Kingdom by the FCA (122084). It is directed only at (a) investment professionals falling within article 19 of the Financial Services and Markets Act 2000 (Financial Promotions) Order 2005, (as amended) (the Order) (b) certain high net worth entities within the meaning of article 49 of the Order and (c) persons to whom this document may otherwise lawfully be communicated (all such persons being referred to as relevant persons) and is only available to such persons and any investment activity to which it relates will only be engaged in with such persons.

United States: This document is for information purposes only and is not intended to be an offer, or a solicitation of an offer, to buy or sell any investments. This document should not be regarded as investment advice. This document may not be duplicated, quoted, discussed or otherwise shared without prior consent. Any offering or

nikko am

distribution of a Fund in the United States may only be conducted via a licensed and registered broker-dealer or a duly qualified entity.

Singapore: This document is for information only with no consideration given to the specific investment objective, financial situation and particular needs of any specific person. You should seek advice from a financial adviser before making any investment. In the event that you choose not to do so, you should consider whether the investment selected is suitable for you

Hong Kong: This document is for information only with no consideration given to the specific investment objective, financial situation and particular needs of any specific person. You should seek advice from a financial adviser before making any investment. In the event that you choose not to do so, you should consider whether the investment selected is suitable for you. The contents of this document have not been reviewed by the Securities and Futures Commission or any regulatory authority in Hong Kong.

Australia: Nikko AM Limited ABN 99 003 376 252 (Nikko AM Australia) is responsible for the distribution of this information in Australia. Nikko AM Australia holds Australian Financial Services Licence No. 237563 and is part of the Nikko AM Group. This material and any offer to provide financial services are for information purposes only. This material does not take into account the objectives, financial situation or needs of any individual and is not intended to constitute personal advice, nor can it be relied upon as such. This material is intended for, and can only be provided and made available to, persons who are regarded as Wholesale Clients for the purposes of section 761G of the Corporations Act 2001 (Cth) and must not be made available or passed on to persons who are regarded as Retail Clients for the purposes of this Act. If you are in any doubt about any of the contents, you should obtain independent professional advice

New Zealand: Nikko Asset Management New Zealand Limited (Company No. 606057, FSP22562) is the licensed Investment Manager of Nikko AM NZ Investment Scheme and the Nikko AM NZ Wholesale Investment Scheme.

This material is for the use of researchers, financial advisers and wholesale investors (in accordance with Schedule 1, Clause 3 of the Financial Markets Conduct Act 2013 in New Zealand). This material has been prepared without taking into account a potential investor's objectives, financial situation or needs and is not intended to constitute personal financial advice, and must not be relied on as such. Recipients of this material, who are not wholesale investors, or the named client, or their duly appointed agent, should consult an Authorised Financial Adviser and the relevant Product Disclosure Statement or Fund Fact Sheet (available on our website www.nikkoam.co.nz).